



INTRODUCING A NEW CLASS OF SHADE

Curated shade for inspirational & dynamic spaces

Introducing a New Class of Shade.

Shadowspec's collection of outdoor umbrellas provide class and style to outdoor settings no matter the location. With over 25 years' experience in research, development and manufacture of shade and protection products, Shadowspec has built an unparalleled product range with a reputation of real-world value - supplying world-leading designs with enduring quality.

Shadowspec outdoor umbrellas are constructed from marine-grade materials including stainless steel and single-extrusion aluminium. Our comprehensive range of stock and custom fabric colours provide exceptional UV sun protection, are water-repellant and colour-fast. Our elegant, effortless shade systems are here to help you sculpt your outdoor space into an iconic, warm and welcoming space.

SHADOWSPEC UNITY™

nage 4

SHADOWSPEC **SERENITY**™

page 10



Engineered and hand-built at the Heron Base, the Shadowspec Unity™ is our new flagship premium outdoor umbrella. We've created an umbrella that stands up to everyday use whilst being easy to use and quick to deploy.



Rotate your way to perfect shade with the exceptional design of the Shadowspec Serenity[™]. Our smart umbrella is designed to be adjustable and enduring. Lighten the load with Shadowlift technology and a built-in LED light.

SHADOWSPEC RETREAT™

page 17

SU2 page 23



The Shadowspec Retreat™ rotates, tilts and extends. We've engineered the wall mounted umbrella to be strong, beautiful and easy-to-use.



The hunt for shade at your cafe, restaurant, resort or home needn't travel any further. The SU2 Cafe & Resort Umbrella is here to provide your space with a steady, curated shade.

SU4 page 29

SU10

page 35



Our easy-to-use tilting SU4 umbrella, designed to move shade with you. Offset your shade to create a social environment in any of your outdoor spaces.



The SU10 is engineered to work hard in a range of applications, al fresco dining, poolside at the resort or as a patio umbrella outside the cafe. The size, strength and clever design set the SU10 apart.



SHADOWSPEC **UNITY**TM

The Evolution of Shade.

Innovative, modular and exclusive.

The Shadowspec Unity™ has been crafted with premium-grade aluminium and stainless steel to provide you with an umbrella that stands up and stands out.

Every component is designed and engineered to survive in the wild. Taking inspiration from nature, this flagship model is easy to open and looks stunning in any outdoor setting. It's an outdoor shade solution perfect for hospitality or home.

The Shadowspec Unity™ sits squarely (or octagonally) in a class of its own. You'll find no antiquated crank handles, cables or internal moving parts that create a laborious process and are prone to breakage.

You'll continue to be inspired by this brilliant, modern and modular outdoor shade umbrella. The needle-shifting features get better with every open and every new discovery of innovation you make.



Patented & Trademarked Technology



SHADOWLIFT™ Gas-assisted deployment for an easy lift.



SHADOWGLIDE™ Engineered to open or close in 5 seconds.



SHADOWHUB™ LED light technology built-in and App controlled.



SHADOWLOCK™ Integrated security and wind-protection.

Canopy



Fabric Warranty* **BEST-IN-CLASS**

Stock Colours



Oyster



Charcoal Tweed



Alpine Stone



Fern

Natural



Linen

Storm

Special-Order Colours**



Charcoal

Sunflower Yellow



Slate

Captain Navy



Taupe

Terracotta

RECASENS BCN **n** 1886

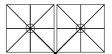


range is available as a custom colour option.

Size & Configuration

SQUARE UNO 2.5m | 8' or 3.0m | 10'





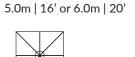
SQUARE DUO

5.0m | 16' or 6.0m | 20'

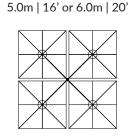


SQUARE DUO

5.0m | 16'or 6.0m | 20'



SQUARE TRIO



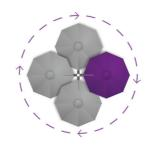
SQUARE QUATTRO

OCTAGON UNO OCTAGON DUO All sizings and conversions are approximate and subject to change without notice. Refer to specsheets for exact, up-to-date measurements. 3.5m | 11' or 4.0m | 13' 7.0m | 22' or 8.0m | 26'

Features



MARINE GRADE No-rust, 316 Stainless Steel Spigot.



FOLLOW THE SUN Enjoy the 360° rotation for all-day-shade.

Optional Accessories



LED LIGHT CONTROL Power your light with the optional Smart Battery or Hardwire Kit.



Optional care and protection for your umbrella.

**Special-Order Colours are non-stock and will incur an additional lead time and surcharge. Full Sunbrella













|||||

Breathable

BEST-IN-CLASS WARRANTY

Relax easy knowing your outdoor umbrella purchase is protected by the industry's best warranty (conditions apply) and customer support. 3 year warranty applies for commercial applications.















SHADOWSPEC **SERENITY**TM

Precision Engineered Ambience Effortless Protection for Prestigious Spaces.

The Shadowspec Serenity[™] has been designed with careful consideration and consistency. The technology we've developed works in perfect harmony to give you the most advanced umbrella deployment system in the industry.

We're committed to evolving and innovating and our patent-pending technology is a prime example of that, giving you the ability to open or close the Serenity™ in just 5 seconds. The umbrella has been designed to be ready to go right out of the box; install it anywhere in your outdoor space and get the instant benefit of a rotatable shade solution.



Patented & Trademarked Technology



SHADOWLIFT™ Gas-assisted deployment for an easy lift.



SHADOWGLIDE™ Engineered to open or close in 5 seconds.



SHADOWHUB™ LED light technology built-in and App controlled.



SHADOWLOCK™ Integrated security and wind-protection.

Canopy



Fabric Warranty* **BEST-IN-CLASS**

Stock Colours





Oyster Alpine Stone



Charcoal Tweed





Black





Natural

Fern



Storm

Linen



Charcoal



Slate

Captain Navy



Taupe

RECASENS BCN **T** 1886

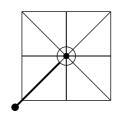


Special-Order Colours**

**Special-Order Colours are non-stock and will incur an additional lead time and surcharge. Full Sunbrella range is available as a custom colour option.

Size & Configuration

SQUARE 2.5m | 8'



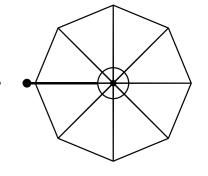
SQUARE

3.0m | 10'

OCTAGON

3.5m | 11'

OCTAGON 4.0m | 13'

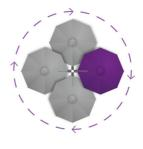


All sizings and conversions are approximate and subject to change without notice. Refer to specsheets for exact, up-to-date measurements.

Features



MARINE GRADE No-rust, 316 Stainless Steel Spigot.



FOLLOW THE SUN Enjoy the 360° rotation for all-day-shade.

Optional Accessories



LED LIGHT CONTROL Power your light with the optional Smart Battery or Hardwire Kit.



PROTECTION COVER Optional care and protection for your umbrella.





UPF 80 UV









BEST-IN-CLASS WARRANTY

Relax easy knowing your outdoor umbrella purchase is protected by the industry's best warranty (conditions apply) and customer support. 3 year warranty applies for commercial applications.













SHADOWSPEC **RETREAT**™

Inspired Effortless Shade Clever Shade for Compact Spaces.

The Shadowspec Retreat[™] is built from sleek modern materials. We've handpicked the world's best to ensure longevity. Anodised Aluminium and 316 Stainless Steel work in harmony with our in-house design philosophy

We've engineered the wall mounted umbrella to be strong, beautiful and easy-to-use. When space is tight or narrow, a wall-mount umbrella will open your space by providing shade throughout the day. The Retreat is perfect for balconies and narrow living spaces clearing the way for unencumbered enjoyment, all day.

《


Patented & Trademarked Technology






SHADOWLIFT™

Gas-assisted, makes every deployment easy.




SHADOWLOCK™

Protects from low-angled sun rays.



SHADOWREACH™

Extend for maximum shade reach.



SHADOWROLL™

Integrated roller allows smooth deployment.

Versatile, refined sun protection.



Canopy






Stock Colours



Oyster

Alpine Stone



Charcoal Tweed



Rust



Size & Configuration











































SU2 CAFE AND RESORT UMBRELLA

Stylish, resilient and individual. **Ideal hospitality shade.**

Meet our take on the classic market umbrella, the SU2 is easy to use, stable and enduring. The perfect umbrella for home & hospitality settings, offer your guests premium protection from the sun and rain whilst adding a certain style, class and functionality to your outdoor space.

The SU2 Cafe & Resort Umbrella is available in a variety of canopy shapes, sizes and colours, with both Surface Plate and Portable Base fixing options.

The SU2 is a popular hospitality product and we often supply custom branding, colours and designs to help your establishment expand their footprint out in front of the public.

Add a splash of style to your setting with a hospitality-level Cafe & Resort Umbrella.





Features at a glance

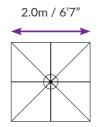
- Simple and easy to open and close
- Heavy-duty double pulley system
- Commercial grade pulley rope
- Glass-filled nylon high-performance hubs and brackets
- Marine grade anodised aluminium frame and pole
- Stainless steel fastenings and components
- Commercial strength pole with a large diameter and thick aluminium wall.

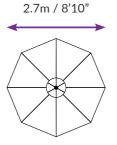


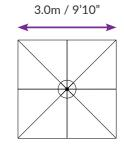
Strut Arms

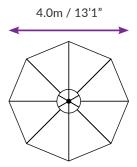
All Shadowspec SU2 Umbrellas have eight full strength 20mm x 33mm strut arms.

Size & Configuration










Canopy

- Premium 100% solution dyed canopy
- Maintenance: All fabrics can be washed and are replaceable
- Shade Rating: UPF 50+

Colours*



 $[\]hbox{``other custom colours available on request.}\\$

Custom Branding



We specialise in custom branding umbrellas with your logo/brand and message.


BEST-IN-CLASS WARRANTY

Relax easy knowing your outdoor umbrella purchase is protected by the industry's best warranty and customer support.

















SU4 TILTING OFFSET UMBRELLA

Refined, functional and adaptable. **Simple shade with clever capabilities**

The SU4 is our easy-to-use tilting umbrella, designed to move shade with you. Offset your shade to create a social environment in your outdoor spaces, open-up the conversation with clear sight-lines for an intimate and practical experience.

The standout feature of the SU4 Umbrella is the ability to not only rotate 360 degrees but it can also tilt to almost vertical making it the ideal tilting sun umbrella.

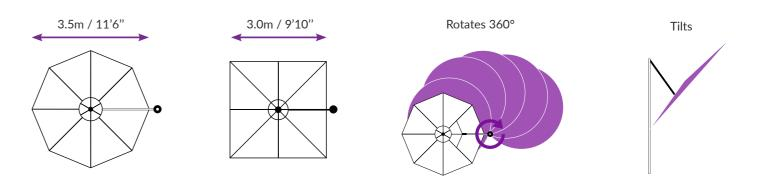
Engineered to provide effortless shelter for all environments, the SU4 is the perfect tilting patio umbrella for your home or tilting sun umbrella for your café or restaurant. The cantilever design enables you to get the most out of your space.

Unlock the potential of your space with the Su4 patio umbrella tilt mechanism that's built to last and built to perform.





Size & Configuration



Canopy

- Commercial Grade: 100% solution dyed
- Maintenance: All fabrics can be washed and are replaceable
- Shade Rating: UPF 50+
- Colourfastness: 4/5
- Weight: 290 g/m2
- Waterproof Rating: >300mm water column

Colours*







Boulder Grey


BEST-IN-CLASS WARRANTY

Relax easy knowing your outdoor umbrella purchase is protected by the industry's best warranty and customer support.





^{*}other custom colours available on request.













SU10 COMMERCIAL CENTRE POLE UMBRELLA

Tough, generous, and practical. **Heavy-duty protection for enduring spaces.**

Designed to cover a wide range of applications and spaces. The heavy-duty SU10 Commercial Umbrella is engineered for hospitality proprietors to get the most out of their outdoor and alfresco spaces. Large outdoor umbrellas lower the setup time for staff and cover a substantial seating space, with just one product.

The true power of the SU10 is the telescopic mast design. This feature allows the SU10 to close above the standard height of the furniture. This large umbrella is available in multiple sizes, colours and configurations, with Surface Plate, In-ground Anchor or Portable Base mounting options.





Features at a glance

- Commercial grade aluminium frame structure
- Stainless steel hardware for longevity
- Durable high performance hub and fittings
- $\bullet \ \ \text{Telescopic mast enables umbrella to clear most furniture when closing}$
- $\bullet \;$ Robust 82.5mm / IMM mast with 3.4mm wall thickness
- Custom designed protection cover included
- Tough, commercial grade 50 x 25mm strut arm profile

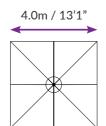
Accessories

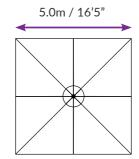


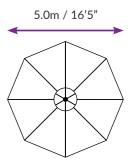
Rain Gutter

Adjoining square umbrellas can be connected with removable rain gutters to increase weatherproof area.

Size & Configuration







Canopy

- Marine solution-dyed fabric
- Waterproof Rating: 12" / >300mm water column
- Maintenance: All fabrics can be washed and replaced
- Weight: 9oz/yd2/315 g/m2
- Colourfastness: 7-8/8
- Shade Rating: UPF 80 UV Protection



Stock Colours







Black

Special-Order Colours**



**Other Special Order Colours available on request.

Custom Branding



We specialise in custom branding umbrellas with your logo/brand and message.

BEST-IN-CLASS WARRANTY

Relax easy knowing your outdoor umbrella purchase is protected by the industry's best warranty (conditions apply) and customer support. 3 year warranty applies for commercial applications.







UMBRELLA FIXINGS

Mounting options for any spaces

Style and finish may vary across models

UNITY™ | SERENITY™ | SU10

Surface Plate

For deck, patio and concrete mounting.



In-Ground Anchor

For mounting with a concrete footing.



Free-Standing Base + Aluminium Base Cover

For complete customized maneuverability.





Optional Castor Wheels shown. Note – Concrete Pavers are required for ballast (not supplied).

UNITY™ | SERENITY™

Wall Base Bracket

For when ground mounting isn't possible.



SU₄

Surface Plate

For deck, patio and concrete mounting.



SU₂

Surface Plate



Steel Flat Plate Base



Concrete Base





Australia 1800 144 155 www.shadowspec.com.au New Zealand 0800 144 155 www.shadowspec.co.nz